





© Commonwealth of Australia 2018

This publication is available for your use under a <u>Creative Commons BY Attribution 3.0 Australia</u> licence, with the exception of the Commonwealth Coat of Arms, the Ombudsman logo, photographs, images, signatures and where otherwise stated.

The full licence terms are available from http://creativecommons.org/licenses/by/3.0/au/legalcode.



Use of Ombudsman material under a <u>Creative Commons BY Attribution 3.0 Australia</u> licence requires you to attribute the work (but not in any way that suggests that the Ombudsman endorses you or your use of the work).

Ombudsman material used 'as supplied'.

Provided you have not modified or transformed Ombudsman material in any way including, for example, by changing the Ombudsman text; calculating percentage changes; graphing or charting data; or deriving new statistics from published Ombudsman statistics—then Ombudsman prefers the following attribution:

Source: The Australian Small Business and Family Enterprise Ombudsman.

Derivative material

If you have modified or transformed Ombudsman material, or derived new material from those of the Ombudsman in any way, then the Ombudsman prefers the following attribution:

Based on The Australian Small Business and Family Enterprise Ombudsman data.

Use of the Coat of Arms

The terms under which the Coat of Arms can be used are set out on the It's an Honour website (see www.itsanhonour.gov.au).

Other uses

Inquiries regarding this licence and any other use of this document can be directed to:

Manager

Communications and Marketing
Australian Small Business and Family Enterprise Ombudsman
02 6263 1500
media@asbfeo.gov.au

This paper is intended to facilitate and encourage discussion on issues related to affordable capital for SMEs. Due care has been exercised in the preparation of this publication undertaken. Notwithstanding, the Office of the Australian Small Business and Family Enterprise Ombudsman, its employees and advisers disclaim all liability whatsoever, including liability for negligence and for any loss, damage, injury, expense or cost incurred by any person as a result of accessing, using or relying upon any of the information in this discussion paper to the maximum extent permitted by law.

ISBN: 978-1-76051-535-5

Contents

Foreword	5
Small and medium-sized enterprises – snapshot	
Recommendation summary	7
Lending landscape	g
Market failure	11
Supply recommendations	14
Demand recommendations	23
Appendixes	29



Foreword

Across our economy it is recognised that small to medium enterprises (SMEs) – businesses that employ less than 200 people – drive growth. Our SMEs represent over 99 per cent of all businesses, contribute 57 per cent of the GDP, and employ over 7 million Australians – 67 per cent of total employment. SMEs rely on finance to start, operate and grow their business. As emphasised in our 2017 *Barriers to Investment* report¹, sources of capital for growth are scarce and expensive.



In 2017, the Reserve Bank of Australia (RBA) stated 'It's not the absence of entrepreneurial spirit, it's the absence of entrepreneurial finance that's been the main factor holding that part [small business] of the economy back.' The RBA further identified 'the reduction in the risk appetite of lenders following the global financial crisis appears to have had a more significant and persistent effect on the cost of finance for small business than large business'. It is critical to address the change in risk appetite, as the primary use of funds by SMEs 'is for productive investment, such as commercial buildings, machinery, software and other forms of intellectual property.'

Currently, SMEs can access debt capital from banks in the form of loans, generally for up to three years if they own real estate – normally the family home – and are willing to use it as security. SMEs can also access short term, low value, and higher-cost capital from alternative lenders where the lender has access to the transaction history on business performance and has security over assets such as plant, equipment, stock and debtors.

An alternative is to access capital in the form of equity by issuing shares to investors. SMEs can seek capital through crowdsource funding or private shareholder investment. This requires an SME to issue unlisted shares, which gives investors an interest in the business. For many SME business owners it is difficult to cede partial or full control to external parties.

This market failure, resulting in a limited supply of patient capital for growth, has been experienced worldwide. We have undertaken this inquiry to explore how jurisdictions similar to Australia addressed this market failure to provide affordable capital to SMEs. The recommendations in this report outline initiatives to increase the supply of capital and inform and prepare SMEs to seek capital.



Kate Carnell AO

Australian Small Business and Family Enterprise Ombudsman

^{1.} Australian Small Business and Family Enterprise Ombudsman, Barriers to Investment, November 2017

^{2.} Debelle, Guy., Business Investment in Australia, UBS Australasia conference 2017

^{3.} Kent, Christopher., The Availability of Business Finance, 13 December 2017

Small and medium-sized enterprises - snapshot



\$614.96
billion
of GDP or 57%



Time poor majority work
average overtime
7 hours




56%
Operated by
GenX or Millenials



Actively growing

1 in 10
Nearly half aim to expand



50%

Have been in business
less than 10 years



They employ

7 million or 67% of all employment

Recommendation summary

Supply

Recommendation 1: Business Growth Fund

The private sector to establish an investment fund focussed on long-term funding solutions for SMEs. The fund will offer both debt (loans) and equity (investment) to support SME growth. SMEs can apply for amounts between \$250,000 and \$5 million, with terms up to seven years, secured against the business.

Recommendation 2: Government Guarantee Scheme

Australian Government to establish a Government Guarantee Scheme. Member banks can draw on the guarantee as a form of security. The guarantee will facilitate increased lending to SMEs with a viable business model, but without real estate to meet bank security levels.

Recommendation 3: APRA prudential measures

Australian Prudential Regulation Authority (APRA) to move from the one-size-fits all model and allow regulated institutions to apply risk weightings to specific risk factors.

Recommendation 4: Capital Enhancement Fund

Australian Government to establish a capital fund to provide tier two capital instruments to banks. This will address the funding differential that is known to exist between tier one banks and other banks.

Recommendation 5: Personal Property Security Register

Australian Financial Security Authority (AFSA) to overhaul the register – at a minimum the public interface – to make it fit for purpose so a non-legally trained individual can accurately register title, to best utilise assets as security against lending.

Demand

Recommendation 6: Finance-ready SMEs

SMEs to work with their trusted advisers to get their business finance-ready.

Recommendation 7: Open banking reforms

Australian Government to implement and promote government initiatives of comprehensive credit reporting and the consumer data right in banking – part of Open Banking – in line with the Government's schedule and the benefits widely promoted to SMEs.

Recommendation 8: SME guide to financial products

Australian Small Business and Family Enterprise Ombudsman (ASBFEO) to develop a short guide on financial providers, the range of financial products available and what stage of a business cycle each product is designed to fit. The guide will be distributed through the networks of SME advocates and publicised through social media.



Lending landscape

Debt or equity finance?

External funding for a business can be in two forms, debt or equity.

Debt – where a lender provides capital for a fixed term and it must be repaid in full.

Lenders seek a return through regular repayments including interest and fees during the term of the loan. At the end of the term, the business must pay back the remainder of the loan. Debt is provided by banks and alternative lenders, who have no interest in owning the business.

Debt is attractive to small businesses where the terms of the loan can be adapted to the needs of the business. There is no dilution of control and the debt obligation can be retired by repayment of any outstanding amount.

Equity – where investors provide capital in exchange for shares in the company.

Investors directly bear the risk of the business failing, and conversely can make significant gains if the company prospers and the value of shares increase. Investors seek a return from growth in the value of the shares and through payment of dividends. There is no short-term requirement for the business to pay back the capital.

Equity investors tend to have an investment time limit, and look to sell their shares for a profit within that time. Equity investors take a targeted approach to the market, seeking established businesses that can be taken on a high-growth path. There are large parts of the SME marketplace where equity investors simply do not invest.

Equity is less attractive to an SME for long-term growth and requires divesting partial or full control of the business. A common response from SMEs is a reluctance to introduce new shareholders, which increases reporting obligations and reduces control.

Who are the financial providers?

Providers of debt must hold an Australian Financial Services Licence (AFSL). Banks and other financial institutions that are subject to the prudential regulations of APRA, are permitted to take deposits and lend funds to consumers and business customers. They are classed as Authorised Deposit-taking Institutions (ADIs).

SMEs can also source debt funding from other financial service providers, who are not banks but hold an AFSL. The AFSL is issued by the Australian Securities and Investment Commission (ASIC) and holders are subject to regulation by ASIC through the *Corporations Act 2001*. The majority of these alternate lenders are not ADIs and are limited in the types of products that can offer.

Equity can be sourced through crowdfunding platforms, business angels, venture capital funds and private equity investors. Legislation sets minimum requirements for a company seeking investors. The legislation is aimed at ensuring potential investors have full information on which to base their decision.

What security is required?

In lending, banks look for real estate as security and a guarantee from the business owners. Some banks now offer unsecured business loans on the basis of taking a charge over the business assets and a personal guarantee from the directors. They commonly limit their exposure by capping the loan facility at \$100,000.

As business assets can deplete over time, banks also look for additional security through mortgages over real estate owned by the business, or the business owner, and will calculate the amount they will loan as a proportion of the value of the real estate. If the business owner does not own sufficient real estate, the loan is often declined.

The bigger the loan requested, the more likely this issue will become a problem for the SME business owner. Home ownership in the key entrepreneurial period of life (ages 25-34), is down by over 30 per cent over the past 25 years.⁴ It is expected that Australia's house prices will remain flat over the 2018–19 financial year. Some forecasters expect housing markets to decline.⁵

Alternative lenders have entered the market, such as fintechs, who generally operate on a software platform and offer short term loans up to \$250,000, though the average is less than \$100,000. Loan applications are assessed on the owner's credit history and recent business performance, secured against the business assets. Those loans will be short term, in most cases for less than 18 months, and carry significantly higher interest rates.

Equity investors do not require security as they take an interest in the business through buying shares.

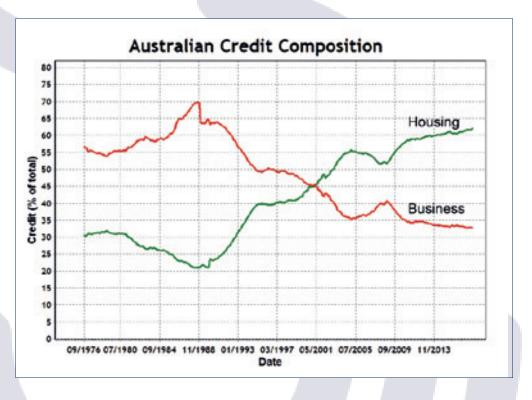
^{4.} Productivity Commission Draft Report, Competition in the Australian Financial System, p 249, January 2018

^{5.} Allison Worrall, Domain, Australia's house prices to remain flat over 2018-19, June 25 2018

Market failure

Limited competition – and risk-weighted appetite focussed on real estate – limits lending to SMEs. The market failure arises where SMEs have limited collateral, other than a family home, to provide security for a loan. While private equity is an alternative source of capital, the majority of investors seek a rapid return. Private equity investors attempt to implement managerial and operational changes to improve the company's performance, before selling it for a profit.

The Productivity Commission noted in the *Draft Inquiry Report into Competition in the Australian Financial System* (2018), 'APRA capital requirements ... create an incentive for lenders to seek a residence as collateral (where available) and for SME borrowers to offer a residence as collateral to access the lowest price finance'. A recognised consequence of the global financial crisis in 2008 has been a concentration of lending exposures to residential mortgages as they carry less risk. This has carried through to lending to SMEs, as banks have shifted their emphasis and require enhanced levels of real estate security for SME loan facilities.



Source: Investment Analytics - APRA data

The levels of capital held by a bank inversely impacts overall profitability. Meeting the minimum capital requirements is a dynamic issue for banks. Risk is part of doing business and banks have the ability to price in the risk of uncertain future prosperity and capacity to repay the loans. While assessing those risks and structuring security arrangements is complex and costly for banks, they recoup these costs by charging interest rates higher than residential mortgage rates.

The RBA has noted there are fewer competitors in the small business loan market, where the four major banks currently hold an 83 per cent share.⁶ The share of financial lending outside the prudentially regulated sector is very small.

^{6.} RBA Submission, Competition in the Financial System Submission to the Productivity Commission Inquiry, September 2017.

Alternate lenders do not require bricks and mortar security but do charge significantly higher interest rates, offer low amounts over short terms, and may seek a personal guarantee. Yet, during a period of expansion, the cash flow of an SME is tight. Servicing a high cost, short term loan is in many cases counterproductive and simply not possible. Alternate lenders can charge interest rates from 16 to 60 per cent. These finance solutions might provide a useful, short-term stop-gap but cannot provide patient capital for growth over time.

This market failure is often misunderstood based on the measures provided by Australian Bureau of Statistics (ABS). The ABS figures show that only 15 per cent of all businesses apply for debt or equity finance, of which 90 per cent are approved. This does not capture the SMEs that do not get as far as making an application.

Statistics from broker MoneyQuest Finance Specialists, represent the more common experience of SMEs seeking finance. MoneyQuest surveyed their brokers and found that 46 per cent of enquiries do not go further than the initial conversation. Of the 54 per cent referred, 41 per cent are approved. That is, less than 22.5 per cent of enquiries received result in an approved referral.

533 500 400 300 200 100 Enquiries Received Enquiries Referred Approved referrals

SURVEY RESULTS OF SME FINANCE ENQUIRIES

Source: MoneyQuest Finance Specialist, SME Survey, 1 July 2017 – 20 June 2018

The rate of rejection before application reflects banks move to automated processes using check lists to assess the initial enquiry. As SMEs typically have less documentation and shorter financial histories than large corporations, they often fail at this first hurdle. A study undertaken in New South Wales indicates that SMEs are four times more likely to be rejected for lending than large businesses, and 30 per cent more likely to be rejected for equity finance. The report shows that high-growth employing firms represent approximately 10.5 per cent of the SME population. A successful loan application by these SMEs will always require tailored assessment.

^{7.} Jobs for NSW, Market Opportunity Analysis Financing for SMEs in NSW, 20 September 2017



Supply recommendations

To begin to address market failure there needs to be an increase in the supply of capital in Australia for SME lending and increased competition between financial providers. Further analysis will need to be undertaken to determine where to source such additional capital – government or private sector – and how best to employ that capital to significantly increase lending to SMEs.

State governments are increasingly taking the initiative to support their SMEs with access to capital and the result will be a patchwork of offerings. Without a national solution, the capacity to access affordable capital will be at least partially dependent on where a business is located. The following recommendations seek to establish a national solution to increase the supply of affordable capital for SMEs to grow.

Recommendation 1: Business Growth Fund

The private sector to establish an investment fund focussed on long-term funding solutions for SMEs. The fund will offer both debt (loans) and equity (investment) to support SME growth. SMEs can apply for amounts between \$250,000 and \$5 million, with terms up to seven years, secured against the business.

The fund will operate commercially, independent of Government. The fund will offer both loans (debt) and investment capital (equity). Debt will be available in the form of a traditional loan, with repayments over terms of up to seven years, and secured over business assets and owner/director guarantees. Parameters for lending will be determined in consultation with investors and Government regulators, such as APRA. Equity will be available in the form of purchasing shares in a business taking a non-controlling interest. SMEs that receive funding will also be provided with mentoring, coaching and access to a talent pool of expert staff, to maximise the benefits of the patient capital investment.

An initial pool of \$1.5 billion in capital could be sourced from the Future Fund, superannuation funds and banks. Loan and investment decisions will be made by professional managers independent of Government. Performance will be assessed on a fully commercial basis according to private sector funding models, against average annual rates of return.

An independent investment committee will be responsible for setting the overall parameters for lending and investments. Government's role will be limited to initial promotion of the partnership construct and to assist clearance of possible regulatory barriers.

It is expected that the delivery of the fund will use technology to create a low-cost delivery model. An automated triage platform will require SMEs to lodge key documents for assessment – such as a business plan and cash flow projections. The credibility of the application will be undertaken face-to-face.

Who will benefit?

- 1. Individual SMEs with growth potential will have access to a new source of funding either through debt or equity funding.
- 2. Institutional fund managers through the development of a new investment class, with commercial rates of return set according to the business opportunity and the term of the finance provided.

An example of a similar initiative is the British Growth Fund (BGF). The fund was initiated in 2011 to provide SMEs with long-term financial investment. It takes a minority equity stake (10–40 per cent) in SMEs that can demonstrate a growth trajectory.8 With a balance sheet of £2.5 billion, £1.4 billion has now been invested across 220 SMEs, with the delivery model intentionally establishing a regional focus and physical presence, which has taken time and resources and led to sustained growth in investments. Notably, 73 per cent is invested outside of London and the South East of England.9

'In a year [2016/17] when all markets rose, our average capital return across the whole portfolio was 35 percent compared to 12.5 percent for the FTSE All Share, 14 percent AIM All Share and 9.2 percent FTSE Small Cap Ex Investment Companies.'10

The value of the fund can be seen through the following example:

 TD4 Brands, the parent company of UK Boost Juice Bars and The Shake Lab, has increased sales by 160 per cent in three years following initial investment by the fund in 2013, enabling the company to expand the number of Boost Juice Bars from 10 to 32.¹¹

A similar fund has also been established in Canada in 2017. The Canadian Business Growth Fund comprises Canada's leading banks and insurance companies to provide long-term capital to help businesses grow. Typical investment in each company is expected to range between C\$3 and C\$20 million.

^{8.} BGF Invested in Growth, Our Offer, 2018

^{9.} BGF Invested in Growth, Invested in Growth, 25 June 2018

^{10.} BGF Invested in Growth, Review 2016/2017, p.20, 2017

^{11.} BGF Invested in Growth, TD4 secures more BGF investment as sales 'more than double', 10 February 2016

^{12.} Canadian Business Growth Fund, Who We Are and Learn About, 2018

^{13.} Canadian Department of Finance, *Ministers Morneau and Chagger welcome launch of the Canadian Business Growth Fund*, 9 March 2017



Recommendation 2: Government Guarantee Scheme

Australian Government to establish a Government Guarantee Scheme. Member banks can draw on the guarantee as a form of security. The guarantee will facilitate increased lending to SMEs with a viable business model, but without real estate to meet bank security levels.

An Australian Government Guarantee Scheme (GGS) could be established. The scheme would partially guarantee SMEs who do not qualify for bank funding, under these circumstances:

- insufficient real estate assets to pledge as security
- the loan tenor [duration] needing to go beyond the two to three-year period banks are willing to consider
- the SME operates in a sector where the commercial banks have debt appetite restrictions.

A guarantee will be accessible to members of the scheme with eligibility limited to ADIs (banks). This will ensure the guarantee is issued within existing prudential regulations for lending.

Member banks will have the ability, where a loan application from an SME is assessed favourably but lacks sufficient security or is in a challenged sector, to apply to the GGS for a guarantee to form part of the security. The role of Government would be limited to input and influence of the regulatory framework, and provision of guarantees within the schemes framework.

The GGS will be managed by an independent agency, responding to guarantee requests from member banks in the normal course of their business activities. Member banks will pay an annual subscription fee and an additional fee for each guarantee issued.

Who will benefit?

- 1. SMEs will have a new form of security to support loan applications where there is no, or a shortfall in, real estate security.
- The GGS has the potential to increase competition, as loans supported by the scheme reduce the risk-weighted capital required to lend to SMEs, increasing the number of loans that can be written.

An example of the impact of providing a government guarantee is the United States (US) Small Business Administration (SBA) program. Since the 1950s, the SBA has administered programs to support small business; including loan guarantees to encourage lenders to provide loans that small business might not otherwise obtain on reasonable terms and conditions. The agency does not lend money directly to small business owners. Instead, it sets guidelines for loans made by its partnering lenders, community development organisations, and micro-lending institutions.

^{14.} Small businesses are defined as firms employing fewer than 500 employees. US Small Business Administration Office of Advocacy, *Small Business Profile – United States*

The SBA reduces risk for lenders and makes it easier for them to access capital. SBA guarantees against default portions of business loans, which can range from US\$5.5 to \$500 million. Two key programs where the SBA stands as guarantor are:

- The SBA 7(a) loan offers working capital to fund start-up costs, buy equipment and purchase/ expand an existing business. The average size of the loan is approximately US\$250,000 over nine and a half years.¹⁶
- The SBA 504 loan provides finance to purchase fixed assets, e.g. real estate, building and machinery. The average size of this loan is US\$560,000 over 19.5 years.

The SBA is the taxpayers' custodian of a \$132 billion loan portfolio of small business guaranteed loans and direct loans. During the 2017 financial year, the loan portfolio grew by 6.1 per cent. The Agency's 7(a) loans expanded by \$7.4 billion, which constitutes 65 per cent of the portfolio (see Figure 1).

140 120 All other Disaster 100 SBIC 504 80 7 (a) 60 40 20 0 FY 2012 FY 2014 FY 2015 FY 2013 FY 2016 FY 2017

SBA'S OUTSTANDING LOAN PORTFOLIO (USD BILLIONS)

Source: US Small Business Administration, FY 2017 Summary of Performance and Financial Information

The value of the guarantee can be seen though the following example:

 SeaDek, a company producing innovative alternatives to marine traction products, was named 2018 Small Business Exporter of the Year. The company used around US\$4 million in SBA supported financing to fund the expansion of their manufacturing facility, to grow their business internationally from three per cent to nearly 10 per cent of total sales in 29 countries.¹⁷

^{15.} US Small Business Association, Loans, 2018

^{16.} US Small Business Association, SBA 7(a) & 504 Loan Data Reports

^{17.} US Small Business Association, Florida Small Business Wins SBA's 2018 Exporter of the Year Award

Recommendation 3: APRA prudential measures

APRA to move from the one-size-fits all model and allow regulated institutions to apply risk weightings to specific risk factors.

APRA regulations are based on the international framework for banks, developed by the Basel Committee on Banking Supervision. APRA regulations require banks to carry capital to absorb potential losses from lending activities.

The banks claim that they cannot afford to increase unsecured lending to SMEs due to the cost of capital that must be held to meet APRA's prudential regulations. The Productivity Commission considers that 'APRA's interpretation of Basel guidelines on risk weightings that non-IRB banks use for determining the amount of regulatory capital to hold, puts it among the most conservative countries internationally'.¹⁸

Critically, for lending to SMEs not secured by a residence, APRA requires a single risk weighting of 100 per cent. The Productivity Commission has called on APRA to consider allowing banks to nuance this weighting. Banks should be able to align this risk weighting to the size of a loan, the type of loan − line of credit, overdraft − and the risk profile of the individual business. This would bring the regulations in line with the Basel proposed risk weights. Basel allows stepped weights from 75 per cent for up to €1 million for SME retail lending, through to 150 per cent for lending for land acquisition, development and constructions.

- 1. Banks will have reduced cost of capital held against loans to SMEs.
- 2. SMEs will have more capital available for sound lending applications.

^{18.} Productivity Commission, Competition in the Australian Financial System - Draft Report, 2018

Recommendation 4: Capital Enhancement Fund

Australian Government to establish a capital fund to provide tier two capital instruments to banks. This will address the funding differential that is known to exist between tier one banks and other banks.

Another approach to address the cost of capital could be the establishment of a Capital Enhancement Fund (CEF). The Fund will address the well-understood cost of funding differential that exists for the tier two banks. That differential currently provides an advantage to the tier one banks estimated by the RBA to have averaged around 20 to 40 basis points from 2000–13 (worth around \$1.9 billion annually to the major banks). The Fund will enable a 'capital build' for non-tier one banks by providing access to a new pool of capital.

The CEF will be Government supported and provide a source of tier two hybrid instruments. Hybrid capital instruments carry an interest or return rate, which can be set for the duration of the funding agreement. The facilities will be repayable by the financial institution as determined over the duration of the agreement.

The CEF will purchase hybrid notes from the non-tier one banks for a set rate of return. Recognising that smaller ADIs may not use any capital advantage for the benefit of SME customers, the rate of return applying to the hybrid instrument will be structured to benefit banks that can show that the capital has been applied to additional SME lending. That benefit will manifest in a discounted dividend rate payable to the Government. Conversely, a bank that cannot show an increase in SME lending will be obliged to pay a higher rate of return.

Who will benefit?

- 1. Tier two banks will have access to additional capital at beneficial rates.
- SMEs will benefit from greater competition as second tier banks will have access to more capital specifically for loans to SMEs.

A similar initiative in the US is the Small Business Lending Fund (SBLF). The SBLF is a US\$30 billion fund that encourages lending to small businesses by providing Tier 1 capital to qualified community banks with assets of less than US\$10 billion. The SBLF aims to stimulate small business lending by providing capital to participating community banks. The price a bank pays for SBLF funding will be reduced as the bank's small business lending increases. As of 1 March 2018, 274 institutions with aggregate investments of US\$3.73 billion have fully redeemed their SBLF Treasury investment and exited the program, and five institutions have partially redeemed US\$28 million (or 66 percent of their SBLF securities) while continuing to participate in the program. Since its inception in 2011, the majority of participants have increased lending to SMEs by at least five per cent. In the fourth quarter of 2017, 49 of the 56 remaining participants increased lending to SMEs by 10 per cent or greater.²⁰

^{19.} Productivity Commission, Competition in the Australian Financial System – Draft Report, 2018

^{20.} US Treasury, Report on SBLF Participants' Small Business Lending Growth, 2017



Recommendation 5: Personal Property Security Register

Australian Financial Security Authority (AFSA) to overhaul the register – at a minimum the public interface – to make it **fit for purpose** so a non-legally trained individual can accurately register title, to best utilise assets as security against lending.

The Personal Property Security Register (PPSR) allows parties to secure an interest over particular assets, for a fee. There have been over 10 million registrations made on the PPSR. Industry experts indicate, that of the registrations they examine, up to 80 per cent are incorrect.²¹ The accuracy of a registration is often not tested until challenged as part of insolvency activities, such as liquidation of a company.

Errors are due to the complexity of the registration process, which is in highly legalistic language. There is no validation processes during registration leading to many sophisticated businesses, such as financial providers, relying on specialist PPSR practitioners to implement software that overlays the PPSR and automates registrations.

Such specialist services are out of reach for a large number of SMEs, who cannot afford the set up costs (\$3–6,000) to implement and populate front-end software, and engage a solicitor to bring invoice terms and conditions in line with transfer of title law. This is over 700 times more than the cost to register directly on PPSR website at \$6.80.²²

Yet using the PPSR can allow SMEs to offer business assets to financial providers as security. Overhauling the PPSR is vital as it will improve the access to, and quantum of, finance available for SMEs.

The overhaul must:

- remove the layers of complex and legal terminology
- explain each step in the registration process in plain language
- use smart forms that drive correct data entry. For example, only allow nine digits to be entered for an ACN and 11 digits for an ABN
- validate the registration to ensure its compliance with requirements.

If the PPSR is successfully overhauled, the Government must then undertake an education and awareness campaign. Existing users must be encouraged to check their registrations for accuracy and to delete out of date or obsolete registrations. Potential users need to be made aware of the PPSR, how it can be used to leverage assets, and how to make and maintain a registration.

- 1. Providers of finance will have greater accuracy for security interest.
- 2. SMEs will be aware of a tool that provides security to financial providers, thereby increasing their options to access growth capital.
- 3. SMEs will have the ability to secure assets under insolvency administrations.

^{21.} Consultation with specialist PPSR practitioners such as EDX Australia Pty Ltd.

^{22.} Australian Financial Security Authority, Fees for using the PPSR, 2015

Demand recommendations

In addition to the supply side recommendations, there are other factors we believe should be addressed at the SME business level. The following recommendations focus on educating SMEs on what they need to know and do before they seek capital.

Recommendation 6: Finance-ready SMEs

SMEs to work with their trusted advisers to get their business finance-ready.

A key factor in successfully obtaining capital is the quality of a credit funding application, which is dependent on the SME demonstrating their credit worthiness – having current business plans, cash flow forecast, demonstrable profitability and a track record of paying bills on time. SMEs should keep their trusted advisers (accountant, book-keeper, lawyer or business advisor) up to date with business plans, so any advice given is relevant to financing needs and future growth.

An analogy used by Marc Johnstone of SME CrowdFunder is buying a second hand car, where both cars appear in the same condition. Owner of car A **says** it runs well, whereas owner of car B can **demonstrate** it runs well, as they have log books and a service history. Which car would you buy?

Similarly, SMEs need to maintain detailed records of their business and keep their business plan current in preparation for seeking capital. When applying for capital, SMEs need to think like the banker. Consider what a banker would need to see to believe the business is a good investment. Banks place the greatest emphasis on past performance and will discount forecast revenue from proposed growth.

SMEs need to work with their book-keepers, accountants and trusted advisers to prepare the business for lending. For example, SMEs need to be aware that stretching payment to creditors, such as the Australian Taxation Office, may be seen by a financial provider that the business is not able to meet its debts on time. Similarly, claiming all development costs up front can reduce the apparent profitability of the business.

Where possible, SMEs should seek capital before it is needed. For example, if the intention is to expand into a new location in the next 12 months, finance should be sought while the business is profitable, rather than a week before a contract with a developer is due to be signed.

Of concern, our experience indicates that up to 45 per cent of SMEs are yet to take the advantage of accountancy software. Transitioning toward digital accounting and point-of-sale systems would help SMEs to maintain up-to-date and accurate financial records. More importantly, being automated and linked to the finance provider saves time, and allows a capital-seeking SME to easily produce a record of performance, business plans and cash flow projections.

- 1. SMEs seeking capital will have trusted records that can be easily provided to financial providers to support their business case for investment.
- 2. SMEs will benefit by adopting automated accounting processes, which will save time and costs.



Recommendation 7: Open banking reforms

Australian Government to implement and promote government initiatives of comprehensive credit reporting and the consumer data right in banking – part of Open Banking – in line with the Government's schedule and the benefits widely promoted to SMEs.

Government has commenced reforms to address the information asymmetry between borrowers and lenders. Comprehensive Credit Reporting (CCR) allows additional information about an individual to be provided to, and held by, Credit Reporting Bodies (CRBs). The Consumer Data Right in banking (CDR) will enable an individual and a small business owner to instruct their current lender to provide their financial data to another party.

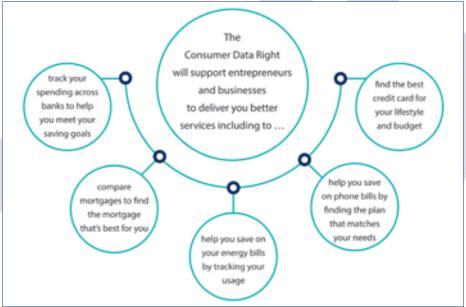
The CCR comes into effect on 1 July 2018 and will impact owners of small businesses, as their personal credit history is taken into account when applying for a business loan. The CCR allows new categories of information to be provided and includes personal repayment history.

Repayment history can include:

- Credit cards, home loans and personal loans
- Making full or minimum repayments
- Reliability of meeting due dates.

The intent of the CDR is to allow the owner of the data to instruct the holder of the data, their financial institution, that their information can 'be transferred to accredited, trusted third parties of their choice.'23 The title Consumer Data Right is misleading in this context as it captures individuals, consumers, and businesses. This will empower SMEs to provide their financial data to financial providers and other innovators of financial solutions.

CONSUMER DATA RIGHT



Source: The Treasury, Consumer Data Right, 9 May 2008

^{23.} The Treasury, Consumer Data Right, pg 1, 2018

The Treasury proposes the following implementation timeline:

- 1 July 2019 four major banks will make data available on credit and debit card, deposit and transaction accounts
- 1 February 2020 four major banks will make data available on mortgages
- 1 July 2020 consumer data on all products recommended by the Review will be available
- 1 July 2021 all remaining banks will be required to comply, having had an extra 12 months in addition to the deadlines applying to the four major banks.

Financial providers have shown resistance to any change that will enable consumers, including SMEs, to easily seek capital from other providers. The CCR regime was first introduced in March 2014 through changes to the *Privacy Act 1988*. The reporting was optional, but due to limited activity by financial providers, the Australian Government announced in late 2017 that it was mandating CCR.

Government must enforce its schedule so the intended benefit to open data, i.e. to increase competition, can be realised. A realistic budget to promote, inform and educate both consumers and owners of SMEs must complement these initiatives.

- 1. Financial providers will have access to comprehensive data on applications for capital.
- 2. SMEs will have the right to provide comprehensive data to third parties of their choice.

Recommendation 8: SME guide to financial products

ASBFEO to develop a short guide on financial providers, the range of financial products available and what stage of a business cycle each product is designed to fit. The guide will be distributed through the networks of SME advocates and publicised through social media.

Banks tell us that only one in a hundred business owners over 30 years of age would consider changing banks. This manifests as a presumption by SMEs that when their bank declines a loan, they will likely have the same experience elsewhere.

SMEs will benefit from a clear understanding of the different forms of capital and their intended application. SMEs and their advisers need to determine not only how much capital they require but the type of product that best fits their needs.

The type of capital and its corresponding terms (e.g. equity stake in business and interest rate) depends on the business lifecycle, and the challenges and opportunities the business faces. This includes identifying:

- the reason for capital, e.g. launching a new product/service/brand, expanding into new markets/ facilities, increasing production to meet a new contract, or improving cash flow (working capital)
- how much capital is required
- how long the capital will be needed for
- non-financial needs, e.g. industry experience and business networks.

A current poor level of awareness is demonstrated through figures cited at a recent roundtable held by the RBA. It was reported that the total market for debtor finance is approximately 4,500 SMEs but nearly 65,000 SMEs could be utilising these products.

Importantly, SMEs need to consider both debt and equity and consider traditional and alternative lenders. If an SME requires short term funding to make the most of a trade opportunity, it may be worth paying higher interest, say 25 per cent, for an immediate capital injection, if the opportunity will provide an even higher return over the longer term.

Similarly, not all equity investors seek a short-term gain. Some will seek high-growth opportunities with the intent to exit their investment within three to 24 months. Others, such as crowdsource funding, seek to invest capital for the long term and receive dividends year on year.

The guide will also inform time poor SMEs of the services offered by commercial brokers. When seeking a broker, an SME should consider the brokers' investment strategy, their qualifications and experience in the SME industry sector, and their track record in servicing the sector. Ultimately, the key is to understand the cost of the money, if it suits the SMEs purpose and is comparable to industry norms.

- Financial providers will get more customers because more SMEs will know they exist and what they provide.
- 2. SMEs will better understand which financial products may suit their capital needs.



Appendixes

Appendix A: Terms of reference

Purpose

To explore the range of international initiatives that seek to provide affordable capital for small to medium enterprises (SMEs) to start and grow.

As reported in our Barriers to Investment report, Australia's 2.2 million SMEs rely on credit to start, operate and grow their business. Yet, banks consider SME's as high risk and offer lending with restrictive terms and conditions at a price few can afford. Our findings are in line with the Reserve Bank of Australia and the Financial System Inquiry 2014¹ which identified a funding gap, particularly for new small businesses.

The draft report from the Productivity Commission's inquiry into Competition in the Australian Financial System has found that SMEs do not have access to finance when they need it. If they can access finance it is on terms that limit the commercial viability of their investment plans. Banks prefer to lend when secured by bricks and mortar. This is evidenced by lending to owners of, and investors in, housing growing to double the lending to business.

The need for security coupled with a decline in the levels of home ownership, particularly in younger age groups, will result in the funding gap widening.

Our inquiry will investigate initiatives to provide affordable capital to SMEs to start and grow their business. The inquiry will examine:

- Australian initiatives where the government shares the lending risk including Clean Energy Finance Corporation, Export Finance and Insurance Corporation
- State and territory initiatives to support small business start-ups and growth
- International initiatives including the British Business Bank and the US Department of the Treasury's Small Business Lending Fund.

We will consult with Australian and international experts in SME lending and risk management and liaise with Australian regulatory bodies.

Outcome

From the reviews and consultations we will propose the implementation of initiatives we consider fit for purpose within the Australian regulatory framework for affordable lending to SMEs.

Timeframe

Commence: 4 April 2018 Final report: 30 June 2018

^{1.} ASBFEO, Affordable Capital for SME Growth Inquiry, Terms of Reference, 2018

Appendix B: Initiatives reviewed

Jurisdiction Initiative	Initiative	Capital type	Fees∏erms	Restrictions	Length
Debt and Equity	ity				
Australia	Regional Growth Loans NSW	Debt	Interest free.	Loans between \$200–\$500k	4 years
			\$3k + GST + legal costs		
Australia	Strategic Growth Loans NSW	Debt	Interest rate 9.2%.	Loans between \$500k-\$1.2m	4 years
			\$3k + GST + legal costs		
Australia	Loan Guarantees NSW	Debt	To be negotiated dependent on financial stability	Up to 50% of amount guaranteed (up to	2–5 years
				\$5m)	
Australia	GO NSW Equity Fund	Equity	Percentage of ownership of company	No data	No data
Australia	New Market Expansion Program TAS	Cash Flow	Must operate in Tasmania	No data	No data
Australia	Accelerating Growth Loans NSW	Debt	Interest rate 9.2%.	Loans between \$200–\$500k	3 years
			\$3k + GST + legal costs		
Belgium	Direct loans and Government	Debt	Interest rate 2.1%	Maximum €250,000	2 years
	Guarantees				
Canada	Canadian Agricultural Loans Act	Debt	Interest rate Prime + 1%.	Loans to farmers up to C\$500k.	15 years
	Program		Loan registration fee 0.85%	Co-ops up to C\$3m	
Canada	Business Development Bank of	Debt	Interest rate \$.7–9.7%	Maximum C\$100k	5 years
	Canada (BDC) Business Loans				
Canada	Futurpreneur Canada	Debt	Application fee C\$50	Maximum loan amount C\$45k	2 years
Canada	Angel investment for innovative	Equity	Expected return of 5–10 times Angels'	C\$250K-\$1m	2-4 years
	Quebec companies		investment		
Canada	Canada Small Business Financing	Debt	Variable interest rate 3%.	Maximum C\$1m	10 years
	Program		Registration fee 2% of loan amount		
EU Wide	Competitiveness of Enterprises and	Debt and	Less than 10 employees	Maximum decided by lender	No data
	Small and Medium-sized Enterprises	Equity			
Finland	Finnvera	Equity	Handling fee, interest rate fixed or tied to a	Minimum €10k (A\$16,000)	3-15 years
			reference rate		
Germany	Startgeld	Debt	Must have been in business for less than three	Maximum €100k	No data
			years		
India	Credit Guarantee Fund Trust	Debt	Interest rate 14–18%. Annual guarantee	Maximum INR20m (approx. A\$400k)	No data
	for Micro and Small Enterprises		fee 2%. Annual service fee 0.75% on loans		
	(CGTMSE)		INR500k-20m		

Jurisdiction	Initiative	Capital type	Fees/Terms	Restrictions	Length
Israel	Small and Medium Business Fund	Debt	Gov. application fee 1–2% depending on size of	Maximum depends on size of the firm –	5 years
			business. Risk premium 0.5–1.5% depending	up to NIS\$100m	
			on size of business		
South Korea	Crowd Funding	Equity	No data	No data	No data
South Korea	Korea SME Credit Guarantee Fund	Equity	Guarantee fee 0.5–3% annual rate of	Maximum KRW\$3b (A\$3.6m) to	No data
			outstanding amount.	KRW\$7b (A\$8.4m)	
			Payment of fixed financing fee		
¥	Funding for Lending Scheme	Debt and	No data	No data	No data
		Equity			
NSA	Small Business Investment Company	Debt and	Loan interest 9–16%.	Loans from US\$250k to US \$10m.	Up to 7 years
		Equity	Equity interest 10–14%	Investments US\$100k to US \$5m	
NSA	Small Business loans from SBA	Debt	Base rate interest + allowable spread - up to	Maximum US\$5m	No data
			2.75% on loans over 7 years + Guarantee Fee		
			based on loan maturity and \$ amount		
Venture Capital	al				
Denmark	Danish Growth Fund	Equity	Interest rate set by lending bank at higher rate.	Minimum DKK\$1m. (A\$216k)	No data
			0.5% establishment fee.		
Israel	YOZMA Venture Fund	Equity	Sound business plan, not easily duplicated	Up to NIS\$6m	No data
			technology		
Singapore	Venture Debt Program	Equity	Interest rate set by lending bank. Loan may be	Up to S\$5m for each expansion	No data
			bundled with equity purchase rights to offset		
			risk.		
Ireland	Enterprise Ireland	Equity	Must create minimum 10 jobs and €1m in one	No more than 50% of total funds	Approx. 5
			year	committed	years
Business Angels	els				
Global	Business Angel Networks	Equity	Ranges from shares in company, tax offsets for	From \$25k–25m depending on network	Approx. 2–7
			investment to controlling interest	and business venture	years

Appendix C: Preferred initiatives

Jurisdiction Initiative	Initiative	Туре	Owner	Amount	Ease of access	Security
Canada	Canada Small	Up to C\$350k	Public private	Maximum	SME approaches banks, credit unions	Loan security – lenders take security on
	Business	for leasehold	partnership	of C\$1m	and other financial institutions with	assets being financed
	Financing	improvements,		for any one	business proposal to access finance.	
	Program	equipment, and up to		borrower	Small business with gross revenue of	
		C\$500k for property.			C\$10m or less – eligible for loans.	
		Maximum of C\$1m for			Financial institutions responsible for loan	
		any one borrower			approval	
Canada	Business		Government	C\$100,000	SMEs apply online. Loans up to C\$100k	SMEs apply online. Loans up to C\$100k Look at more than just assets - base credit
	Development		corporation	and above	can be accessed within five days	decision on project's viability, management
	Canada					strength, and cash flow from business
						operations
Europe	European	Three programs –	Public private	From	Easy access as SMEs approach their	Decision to fund/approval and financing
	Investment Fund	Investment Fund €25,000 (Micro), up to	partnership	€25,000 to	local, regional/national authorities/banks.	local, regional/national authorities/banks. conditions (amount, duration, interest rate
	Competitiveness	Competitiveness €150,000 (COSME),		€7.5m	SMEs should not operate in EIF	and fees) up to financial intermediary –
	of enterprises	€25,000 to €7.5m			restricted sectors, e.g. illegal economic	banks could ask for collateral from SMEs
	and Small and	(InnovFin)			activities, tobacco/distilled alcohol,	but rely more on EIF guarantees
	Medium-sized				weapons productions/trade, casinos.	
	Enterprises				SME needs to be less than 250	
	(COSME)				employees, up to €50m turnover or up to	
	Financial				€43m balance sheet.	
	Instruments					

Jurisdiction Initiative	Initiative	Туре	Owner	Amount	Ease of access	Security
Europe	Finnvera Growth	Finnvera Growth Various -entrepreneur, State owned	State owned	Minimum	Financial decisions undertaken by	Negotiated on case by case basis
	Fund	internationalisation	government	€10,000 and	Finnvera	
		(loan or guarantee),	fund	no maximum		
		growth, finance		specified		
		(loans, credit and				
		guarantees) for variety				
		of needs e.g. domestic				
		construction, energy				
		and environment				
		projects, working				
		capital				
Germany	KfW	20–25 different loan	State owned	Up to €5-	SMEs apply for finance via existing	Commercial banks perform risk
		types	promotional	10m	commercial banks	assessment based on relationship with
			national bank			customer, business plan and key targets
						provided by the SMEs
Ş	British Growth	Long-term, patient	Privately	£1-10m	Only invests in UK and Irish businesses.	Take a minority equity stake (10-40%) in
	Fund	capital – three	owned	(Growth),	Financial information, business plan and	growing companies.
		programs: Ventures,		£1–6m	pitch to investors	Minority equity stake (10-20%) for high-
=		Growth, Quoted		(Venture)		growth ventures
Š	British Business	4 programs – Start-up Government	Government		Business Finance Guide – advises	Does not require security collateral. Help
	Bank	loans, Help to Grow,	owned	£500k-2m	finance options from start-up to growth	to Grow – secured on business assets
		Enterprise Finance	(independently		94% of support outside big four banks	at higher interest rates. Flexibility to
		Guarantee facility,	managed)		e.g. non-bank lenders, smaller banks,	delay interest payments to suit business
		Equity funding			alternative lenders and equity investors	circumstances
					(flexible approach to access for SMEs)	

Jurisdiction Initiative	Initiative	Type	Owner	Amount	Ease of access	Security
SN	Small Business	SBIC program	Privately	From	Business must be mature, profitable with Not listed. However, business plan and	Not listed. However, business plan and
	Investment	targeting access to	owned	\$250k-\$10m	enough cash flow to pay interest, have	interview with investment panel will
	Capital	capital for growth		(Loans),	at least 51% of employees and assets	determine outcome of application. Mature
		stage business.		From	in the US, qualify as a SME, be an	business with sufficient cash flow to pay
				\$100k-\$5m	approved industry, prepare a business	back deferred interest loan (lump sum at
				(Equity),	plan to pitch to investors. For every	the end of the term) a requirement. SBICs
				From	US\$1 invested by private investors,	also gain a share of the business and a
				\$250k-\$10m	\$250k-\$10m the SBA puts in US\$2. The SBIC then	controlling interest for up to seven years to
				(Debt with	investments the total (US\$3) into SMEs.	maintain the portfolio
				equity)		
SN	Small Business	Provide tier one	US Department Up to	Up to	Submit small business lending plan to	Portion of any loans guaranteed by
	Lending Fund	capital to qualified	of Treasury	US\$10m to	appropriate federal banking agency,	government, or for which risk is assumed
	(SBA)	community banks		businesses	describe how business strategy and	by third party, is subtracted from that
					operating goals allow it to address needs	amount
					of small business in areas it serves.	
SN	Small Business	6 programs -Standard	State owned	Up to	To be eligible the business must operate	SBA guarantees between 50-85% of loans
	Administration	7(a) (up to US\$5m),		US \$5m	for profit, be engaged in or propose to	taken under these programs. Lenders take
	(SBA)	7(a) Small Loan (up to		dependent	do business in the US, have reasonable	no security for loans up to US\$25k. For
		US\$350k),		on loan type	owner equity to invest, use alternative	standard loans over US \$350k - lender
		SBA Express (up to			financial resources (including personal	requires security over fixed business
		US \$350k);			assets) before seeking financial	assets, trading assets and personal real
		Export Express (up to			assistance.	estate. For small loans between US\$25k to
		US \$500k);				US \$350k – lender takes priority mortgage
		Export Working				over assets securing the loan including real
		Capital (up to				estate. Export loans require export-related
		US\$5m), International				inventory and receivables generated by
		Trade (up to US \$5m)				export sales

Appendix C: Consultations

ADI

HSBC

Judo Capital

Tyro Payments Limited

Westpac Banking Corporation

Data analyst

AlphaBeta Advisors

East & Partners

Entrepreneur

Memo Bottle

Retail Zoo

Government department

Australian Securities and Investment Commission

(ASIC)

Clean Energy Finance Corporation (CEFC)

Department of Industry, Innovation and Science

(DIIS)

Department of Jobs and Small Business

Department of Treasury

Export Finance and Insurance Corporation (EFIC)

Future Fund

JobsforNSW

NSW Department of Industry

NSW Department of Jobs

Office of the NSW Small Business

Commissioner

Productivity Commission

Reserve Bank of Australia

Independent statutory authority

Innovation Science Australia

Individual

Andrew Watson

Chris Curnow

Karen Borg

Industry association

Australian Finance Industry Association (AFIA)

Certified Public Accountant (CPA)

Commercial Asset Finance Brokers Association of

Australia (CAFBA)

Fintech Australia

Institute of Public Accountants

Mortgage & Finance Association of Australia

NSW Business Chamber

Tasmanian Small Business Council

International

Be The Business Initiative

British Business Bank

British Growth Fund

European Bank of Construction and Development

Export Development Canada

European Investment Fund (EIF)

HM Treasury

Kreditanstalt für Wiederaufbau (KfW)

Metro Bank

UK Department for Business, Energy and Industrial

Strategy (BEIS)

UK Open Data Institute

UK Small Business Commissioner

Mortgage Broker

Ebroker

MoneyQuest

Non-bank lender

Allbridge Capital Pty Ltd and InvoiceX

Apricity Finance

Australian Equities Small Caps

Fintech Australia

Octet Finance

Scottish Pacific Business Finance

SME Cash

SME Crowdfunder

Regulator

Australian Prudential Regulation Authority

Small business

Borche Kosteski

Working group

ASBFEO National Strategy Group

ASBFEO Policy Forum





Office of the Australian Small Business and Family Enterprise Ombudsman

GPO Box 1791

CANBERRA ACT 2601

P: 1300 650 460

info@asbfeo.gov.au ISBN: 978-1-76051-535-5